







Q3 2017

27 October 2017

Agenda

- Introduction
- Highlights
- Operations
- Financials
- Summary and outlook



The Ekornes® Group

Group company

Three brands operated independently – separate sales, distribution and supply chains

Combined group sales & supply chain footprint











HQ Sykkylven, Norway 2016 revenue of NOK 3.1bn 2016 EBIT margin of 14.1% ~ 2 100 employees Stressless® – a brand known by 85 million people globally IMG – a discovered brand internationally Svane® – a Northern European mattress and beds brand

Sales in 43 countries

18 sales offices in 11 countries

More than 4 000 sales outlets

in 4 countries

Multiple warehouses and 3rd party logistics partners

9 production units



Long-term ambitions and near-term priorities





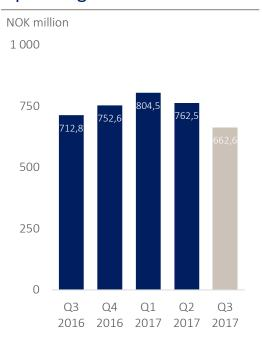
Highlights

- Positive underlying operational development for Stressless® and IMG during the quarter. Group-earnings impacted by weak development for Svane®
- Initiatives to strengthen market-positions through product-development continued,
 Stressless® Dining ready for market-introduction
- Capital structure optimization through refinancing, maximizing capital efficiency and strengthening financial flexibility

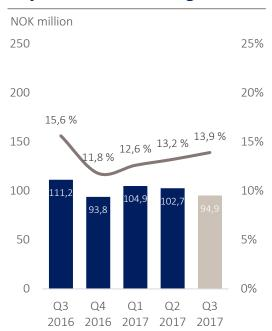


Financial results

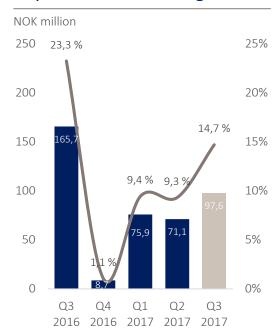
Operating revenues



Adjusted EBIT & margin



Reported EBIT & margin

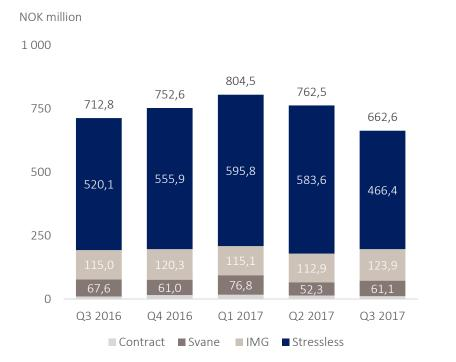




Operations



Operating revenue per segment











Stressless® customer offering

- Comfortable, premium quality furniture
- Recliners, sofas and other categories

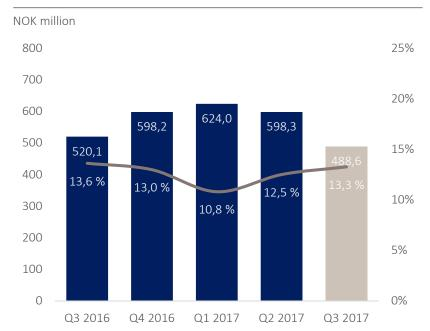


Stressless®

Stable overall development

- Underlying revenues, before currency- and periodization effects stable in Q3
 - Adjusted revenues down 6.1% year-over-year
- Stable margin-development year-over-year
- Positive underlying development in order intake and revenue periodization lift order reserve
- Strengthening organizational and executional capacity by combining marketing and product-development

Adj. revenue and adj. EBIT-margin





Stressless®

Mixed developments within main markets

- Positive underlying development in North America
- UK/Ireland driven by improved distribution
- Continued weak development for Stressless® Sofa in Southern- and Central Europe
- Positive development for chairs in Germany, particularly Signature Base





The Stressless® Dining opportunity

Significant market potential

- Some 10% of the total EU furniture market
- Some 12% of the total US furniture market
- Adding Stressless® features to construction & design
- Synergies to current Stressless® activities

Roll-out plan

- Product development 2016-17
- Market introduction Q4 2017/1H 2018
 - Norway Week 44 '17
 - UK and Germany Dec '17/Jan '18
 - US Q2 2018
- Revenue contribution expected from ultimo Q1







IMG customer offering

- Comfortable, ergonomic quality furniture
- Recliner and motion categories
- Quality
- Affordability

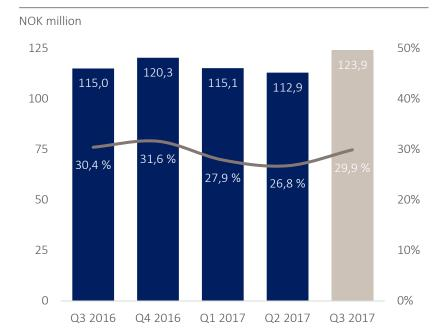


IMG

Revenues picking up

- Revenues up 7.7% year-over-year
- Operating margin up from previous quarters driven by increased sales
- Growth investments in Central Europe and the UK expected to improve revenues throughout 2018
- Good operational performance during the quarter
- Strengthened organizational capacity to handle higher volumes
- Order intake up 9% year-over-year

Operating revenue and EBIT-margin





IMG

Australia the main growth driver in Q3

- Positive development in Australia driven by relaxer segment
- Continued recovery in Canada
- Positive development in the US
 - Shift towards larger clients
 - Development expected to continue
- Scandinavian market softening
 - Intensified competition and price pressure









Svane® customer offering

- Comfort & quality
- Beds & mattresses

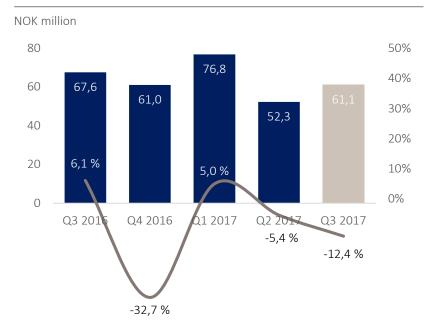


Svane®

Weak results

- Slowdown in all markets, underlying development in Norway weaker than expected
- Revenues down 9.7% year-over-year
 - Intensified competition, particularly in the Norwegian market
- Margins down
 - Price pressure
 - Increased cost of goods sold following changes in currency base for calculation
- Considering alternatives for future development of Svane®

Operating revenue and EBIT-margin





Positive underlying development in order receipts

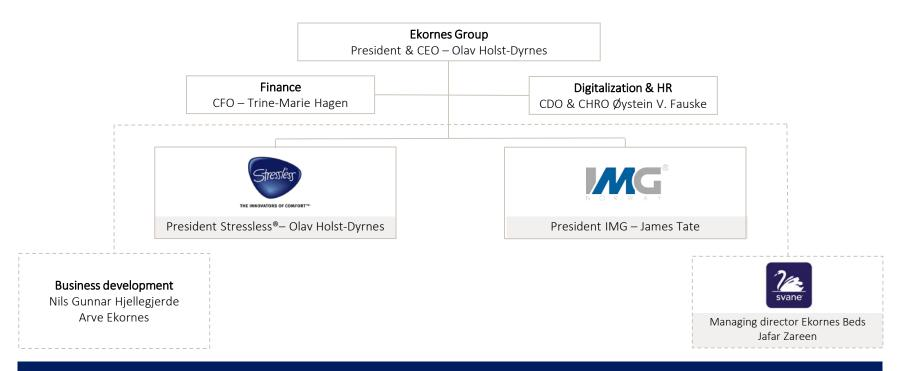


- Order receipts of NOK 820 million
 - Underlying development positive for both Stressless and IMG
 - Negative impact from currency effects
- Order reserve of NOK 317 million, up 15.5% from Q2 2017



^{*} Comparable data for Q3'16 not available

Strengthening group management and organization



Focus on business development accross segments



Financials

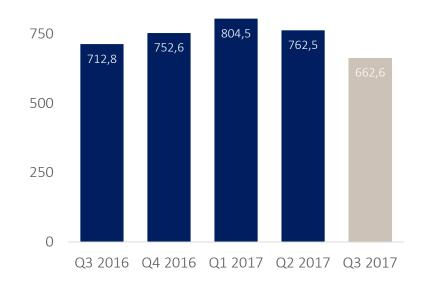
(preliminary and unaudited)



Group operating revenues

NOK million

1 000



- Positive underlying revenue development for IMG, stable for Stressless[®]. Negative impact from Svane[®]
- Group revenues down 7% year-over-year
 - Impact from value changes in forwards contracts before realization of NOK -22.1 million
 - Impact from periodization NOK -19.7 million
 - Impact from currency changes NOK -13.5 million



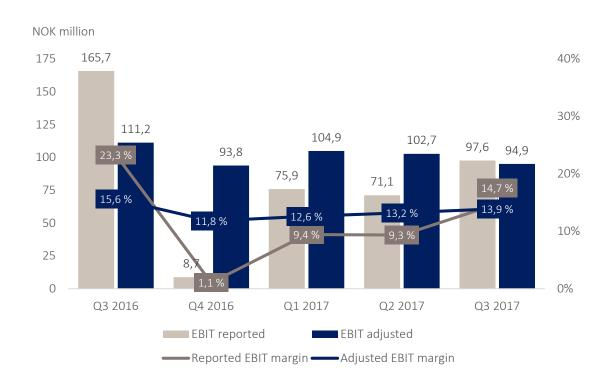
Periodisation – revenue recognition



- Quarterly net effects are likely to fluctuate over the quarters depending on delivery terms and shipment status for goods in transit
- Net impact on Q3 2017 revenues of NOK -19 million and NOK -10.1 million on EBIT
- Only negative contribution from periodization on reported revenues for Q4 2017. Q4 2017 will be net roll over from previous to next.



Adjusted margins



- Adjusted EBIT margin of 13.9%, down from 15.6% in Q3 2016
 - Decrease mainly due to weak development in Svane®
 - Stable development for Stressless® and IMG



Currency effects

Hedge portfolio value 31.12.2015

Hedge portfolio value YE 2015 of NOK -398.4 million

Distributed by:

2016: NOK -201 million

2017: NOK -178 million

2018: NOK -19 million

During 2016: The **NOK strengthened** towards Ekornes' main currencies In Q3 2017: the **NOK strengthened** towards Ekornes' main currencies

- Realised Q3 2017 losses of NOK 23.7 million
 - Difference between booked negative value of NOK 45.9 million and actual loss of NOK 23.7 million for 2017 Q3 is NOK 22.2 million
 - Unrealised loss on remaining portfolio is NOK 17.7 million end O3 2017



Hedging impacts on revenue and EBIT- illustrative

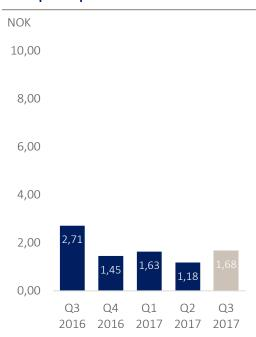
Figures in NOK million	FY 2016 actual	YTD Q3 2017 actual	Q4 2017 estimate*	FY 2017 estimate*	FY 2018 estimate*	2016-2018 estimate*
Sales revenues	-201.0	-142.2	-35.9	-178.1	-19.4	-398.4
Realized loss/gain om FX contracts	-158.8	-77.2	-15.1	-92.2	-2.4	-253.3
Change at fair value on realized contracts from 1.1.2016 until the date of realization	-42.2	-65.1	-20.8	-85.9	-17.0	-145.1
Net other gains	137.6	7.2	0.3	7.5	0	145.1
Change at fair value on realized contracts from 1.1.2016 until the date of realization and change in fair value for contracts not yet realized	95.4	-62.7	-20.5	-78.4	-17.0	0
Change at fair value on realized contracts from 1.1.2016 until the date of realization	42.2	65.1	20.8	85.9	17.0	145.1
Effect on reported EBIT in period	-63.4	-135.0	-35.6	-170.6	-19.4	-253.3
Effect on adjusted EBIT in period	-158.8	-77.2	-15.1	-92.2	-2.4	-253.3

- At 31.12.2015, all unrealized losses (negative NOK 398.4 million less tax) was, due to hedge accounting, included in OCI only (and not in EBIT). This had therefore reduced Equity by NOK 398.4 million less tax.
- During realization losses have been moved from OCI to EBIT with no Equity impact. Equity in period 2016-2018 is therefore only impacted by net other gains until the date of realization (estimated positive NOK 145.1 million less tax for 2016-2018).
- *All estimates assuming FX equal to 30.9.2017.

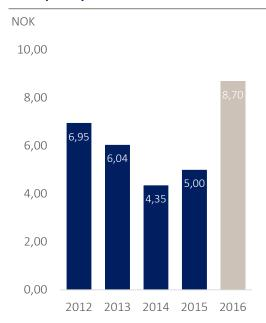


Earnings per share

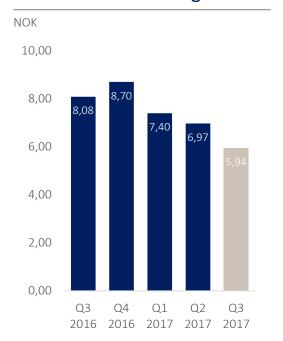
EPS per quarter



EPS per year



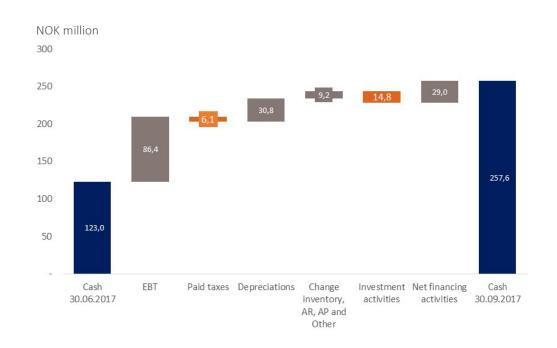
EPS 12 months rolling





Dividend payments of NOK 700m in September

- Solid earning generating strong operating cash flow
- Dividend payments of NOK 699.6 million
- Net debt increased NOK 722.9 million
- Net cash increased by NOK 134.7 million during the quarter





Optimising capital structure

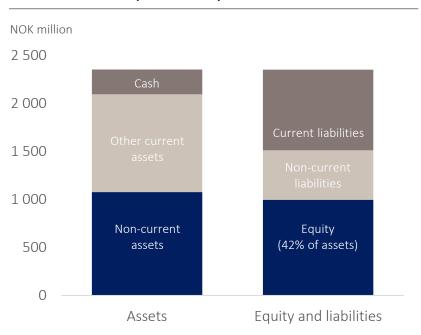
Bank	Amount	Tenor
SBM- RCF	NOK 250m	3+1+1 years
DNB – term loan	NOK 500m	5 years
DNB – overdraft	NOK 500m	364 days

- Maximise capital efficiency
- Maintain a solid balance sheet
- Strengthen financial flexibility to support growth
- Increase shareholder returns
- Continue attractive dividend policy



Financial position remains strong

Balance sheet per 30 September 2017



- Healthy financials with a solid balance sheet
- Working capital stable at NOK 838.8 million.
 NOK 838.9 million at 30.06.17
- Equity ratio of 42.4%, up from 40.7% at 30.06.17
 - Remains well above minimum target of 30%
- Interest-bearing debt NOK 907.0 million, up from NOK 184.1 million as of 30.06.17
 - Net interest-bearing debt NOK 649.3 million compared to NOK 61.1 million at 30.06.17



Aligning team with group and shareholder goals

- According to 2017 AGM approval, implementation of share-purchase and incentive programs for all employees in the Norwegian part of the Group
 - Incentive-program for management linked to performance targets
 - Share-purchase program for other employees
- 66,236 new share issued under the program during the period





Summary and outlook



Highlights

- Positive underlying operational development for Stressless® and IMG during the quarter. Group-earnings impacted by weak development for Svane®
- Initiatives to strengthen market-positions through product-development continued,
 Stressless® Dining ready for market-introduction
- Capital structure optimization through refinancing, maximizing capital efficiency and strengthening financial flexibility



Focus on brands and customer offerings development





Contact information

Financial calendar:

Q4 2017 results, 16 February, 2018

CEO: Olav Holst-Dyrnes

olav.holst.dyrnes@ekornes.com

Mobile: + 47 93 48 31 01

CFO: Trine-Marie Hagen

trine-marie.hagen@ekornes.com

Mobile: + 47 99 61 75 05



Management Team



Olav Holst-Dyrnes, CEO

Olav Holst-Dyrnes has served as CEO of Ekornes since October 2014. Prior to Ekornes, he held the positions as CEO of the listed company Havfisk ASA and Sourcing Manager at Stokke AS. He also brings with him ten years experience from the Norwegian Armed Forces.

Holst-Dyrnes holds a Master's degree in engineering from the Norwegian Institute of Technology (NTH), in addition to completed officer training in the Norwegian Armed Forces.



Øystein Vikingsen Fauske, CDO & CHRO

Øystein Fauske joined Ekrones in April 2016. He brings with him broad experience from six years of management positions in the Scandinavian consulting division at Sopra Steria, where he latest served as COO. He has further more than 10 years consulting experience from several different companies in both public and private sector, specializing in strategic use of technology and transforming enterprises through digitalization.

Fauske holds a civil engineering degree in Industrial Economics and Technology Management from the Norwegian University of Science and Technology (NTNU), in addition to leadership training from Harvard Business School



Trine-Marie Hagen, CFO

Trine-Marie Hagen joined Ekornes as CFO in January 2015, from the position as CFO of Mentor Medier AS. She has previously held several positions in Norske Skog, including VP Business Performance and Finance Manager at two of its factories. She has also been a trainee and consultant at Intentia.

Hagen holds a Master's degree in Economics from the Norwegian School of Economic and Business Administration (NHH), and Part 1 Law from the University of Bergen.



James Tate, President IMG

James Tate has more than 10 years of experience from working at Ekornes, most recently holding the position as Managing Director of the UK/Ireland business, and before that of Australia/New Zealand. Previous experience includes the position as Sales Director at Leggett & Platt Europe (Adjustable Beds) as well as a furniture consulting position.

Tate holds a Bachelor of Science from Macquarie University in Sydney, Australia, and a Diploma in Management from London University, UK.



Disclaimer

The following presentation is being made only to, and is only directed at, persons to whom such a presentation may lawfully be communicated ('relevant persons'). Any person who is not a relevant person should not act or rely on this presentation or any of its contents. Information in the following presentation relating to the price at which relevant investments have been bought or sold in the past, or the yield on such investments, cannot be relied upon as a guide to the future performance of such investments.

This presentation does not constitute an offering of securities, or otherwise constitute an invitation or inducement to any person to underwrite, subscribe for, or otherwise acquire securities in any company within the Ekornes® Group. The release, publication or distribution of this presentation may in certain jurisdictions be restricted by law, and persons in such jurisdictions into which this presentation is released, published or distributed, should therefore inform themselves about, and observe, such restrictions.

This presentation contains statements regarding the future in connection with the Ekornes® Group's growth initiatives, profit figures, outlook, strategies and objectives. All statements regarding the future are subject to inherent risks and uncertainties, and many factors can lead to actual developments deviating substantially from what has been expressed or implied in such statements.

